Dashboards and Maps

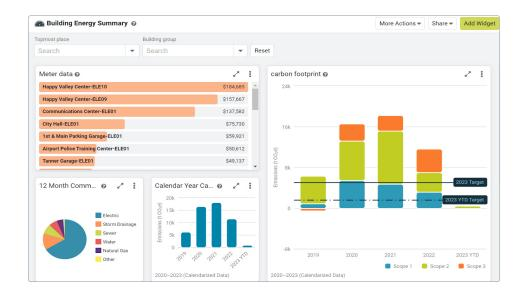


Create and customize dashboards and maps for your organization or the public.

Dashboard Benefits

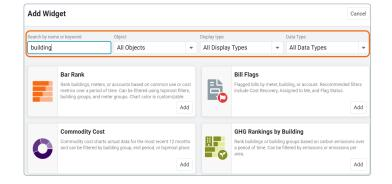
- Monitor KPIs in real-time.
- Identify areas of improvement.
- Track progress towards goals.
- Spot early warning signs of issues.

You can quickly build a new dashboard by duplicating a favorite dashboard and updating the widget filters.



Find the Right Content

Search by name or keyword and use the drop-down menus.



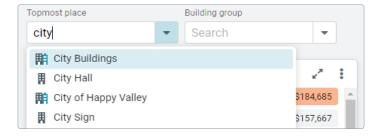
Global Dashboard Filter

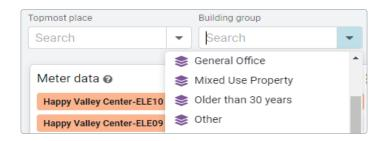
Use the global dashboard filter to see a subset of your data.

While viewing a dashboard you can filter the data to a specific building or building group.

This filter overrides any specific topmost place or building group you set for a widget.

After you remove the global filter, the widget has the filters you originally configured.





Dashboards and Maps

Share a Dashboard

You can share a dashboard with one or more user groups.

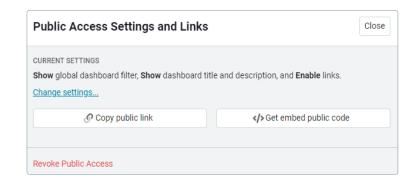
The person viewing a shared dashboard may not have the same topmost permissions and may not see the same information as the creator.



Public Dashboards

In addition to sharing dashboards with user groups you can also share the dashboard with people who don't have a login to EnergyCAP.

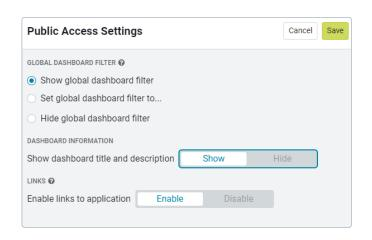
You have two options when sharing a public dashboard, you can share a public link or use the embed code in a web page.



Public Access Settings

You have control over how to share the dashboard.

- 1. Decide if you want to show, set, or hide the global filter.
- 2. Show or hide the dashboard title and description.
- Enable or disable dashboards links back to the appliction. It's helpful to disable the links because public viewers won't have login credentials to EnergyCAP.



Public Dashboards Manager

Sharing a dashboard with the public is a separate permission.

A user with the manage permission on Public Dashboards/Maps can share publicly with a public link or as an iframe embedded on a web pgae.



